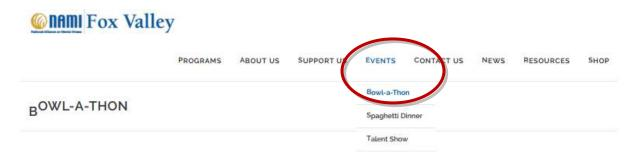
How to: Register Online for the 2017 Strike Out Stigma Bowl-a-Thon

1. Go to the NAMI Fox Valley website: www.namifoxvalley.org

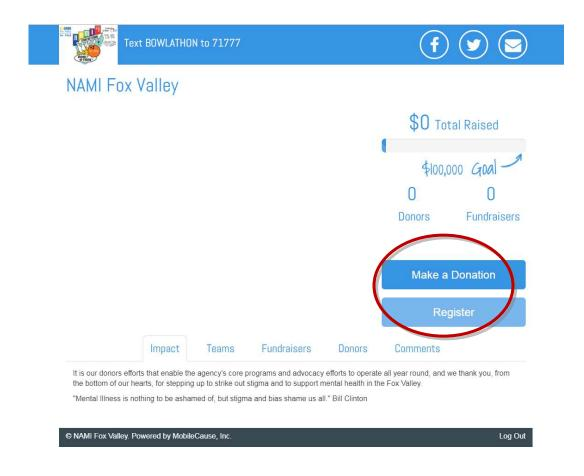
Click on the Events Tab on the top of the page, open the drop down box, and select Bowl-a-Thon.



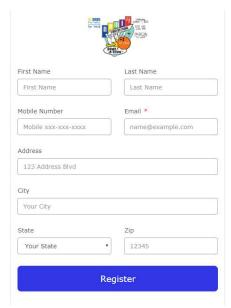
2. From our website Bowl-a-Thon page, click on the blue "Register Now!" button to go to our Mobile Cause fundraising site.



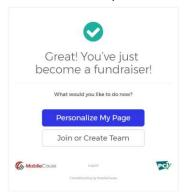
3. Click on the blue "Register" button on our Mobile Cause fundraising site to fill out the Mobile Cause registration form.



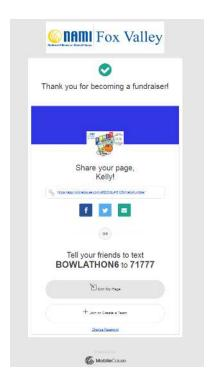
4. Fill out the Mobile Cause registration form, click register.



5. You will next be prompted to personalize your page, join a team or create a team. If you select "join a team," choose a team from the drop down menu. If you click "create a team," you will then be prompted to create a team name.



6. Check your email or mobile device. You will receive an automated message prompting you to complete your registration. Click on the link, from your email or mobile message, to complete your registration.

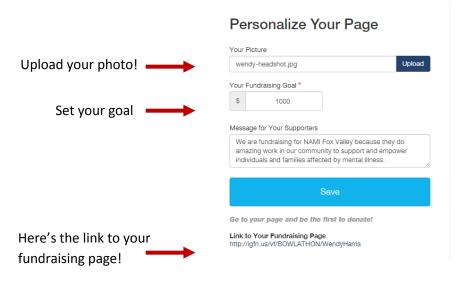


7. You will next be prompted to create a password. Once you create your password, you are good to go!

Log In

	You need to sign in before × continuing.		
Email/Username			
Email/Username			
Password			
Password			
Log In			
Remember Me			
Forgot your password?			

8. Personalize your page by uploading a photo! Set your fundraising goal!



9. Here's what your completed page will look like.



10. Click "Share" to share your fundraising page via Facebook, Twitter or email.



11. After you've registered, you can visit **www.mobilecause.com** to log back into your page. Or, visit NAMI Fox Valley's website - www.namifoxvalley.org/bowlathon.html for a quick link to your fundraising or team page. We have them listed at the bottom of the page.

Questions? We are here to help! Kelly can help you register and answer any questions. Call us at (920) 954-1550 or email at Kelly@namifoxvalley.org.